
Word Puzzles (Level 2)

- 1. Cut apart the provided letters puzzle pieces, and work with just one page at a time.
- 2. Scramble letter puzzle pieces face up.
- 3. Ask your child to complete the word puzzles by matching the letter puzzle pieces. As your child connects each letter puzzle piece, he or she will blend the sounds together.
- 4. Ask your child to read the word.
- 5. To be sure your child knows the meaning of the word, you may ask him or her to use the word in a sentence. Or, explain what the word means and use it in a sentence.
- 6. Use the blank puzzle pieces to create your own words.



Books to Share

Suggested Books for Blending Practice

While your child reads, support him or her in blending the sounds when needed. To blend, say each letter sound in the word in the order they appear and then read the whole word. For example, /s/, /u/, /n/, sun.


The Cat in the Hat by Dr. Seuss

One Fish, Two Fish, Red Fish, Blue Fish by Dr. Seuss


Step Into Reading: http://www.stepintoreading.com

I Can Read: https://www.icanread.com

Word Puzzles Level 2



crib, sled, flag, grim, scan



spot, twig, swam, plan

